## The **Humphry Repton** celebratory **logo**



#### Colour version





'Repton' blue and black

#### CMYK COLOUR

60 CYAN 35 MAGENTA 30 YELLOW 0 BLACK

or

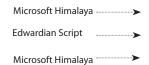
#### **RGB COLOUR**


114 RED 146 GREEN 162 BLACK

or

#### **HEX COLOUR**

7292CA





All three circular rules to reproduce in 'Repton Blue'. Including the 'star' bullets between the circular type within the logo.

This proportional width determines line length and the type size of the sub head.

**Note:** The strap-line has been tracked to a unit measurement of 50.

### PAGE TO GARDEN

The logo can appear (as above) with its strap-line or (as below) without.







monochrome version

The logo can appear in colour or monochrome.

The logo can be supplied as a pdf, giff, jpeg or Adobe illustrator file.

Please contact <u>repton@thegardentrust</u> for copies of the logo:



Smallest recommended reproduction size is 35mm diameter with associated proportional strap-line and 25mm without strap-line.

# The **Humphry Repton** celebratory **logo**



The logo can be placed on 'illustrated' backgrounds.



The logo can be placed on coloured backgrounds. In this instance with the 'Repton blue'.



The logo can be placed on various complementary coloured backgrounds.









The **Humphry Repton** logo can be placed in any position on printed material as long as its not in conflict with **the Gardens Trust** logo. Both logos must be given their own space and integrity.


For examples of the placement of the Humphry Repton logo see page 3.

### Guidelines showing the positioning of the Humphry Repton logo.

The Humphry Repton logo can be placed at the foot or head of a document, positioned left or right of a document but never placed alongside the the Garden Trust logo. Both logos must be given their own space and integrity.











THE

GARDENS

TRUST

Annual Report 2017



